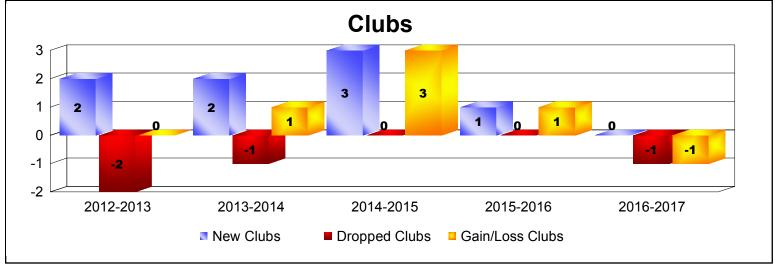
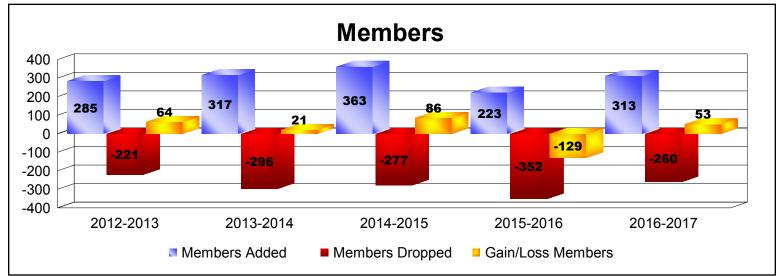
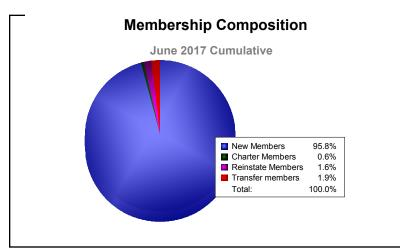
District 2 A2

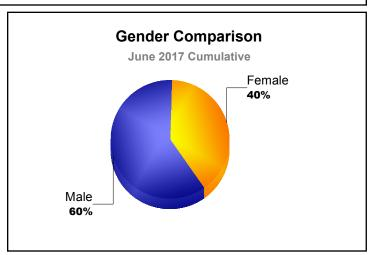
As of June 2017 Cumulative

| Year | New Clubs | Dropped Clubs | Gain/ Loss Clubs | New Members | Charter Members | Reinstate Members | Transfer Members | Total Member Added | Total Members Dropped | Gain/ Loss Members |
|-----------|--------------|------------------|------------------------|----------------|--------------------|----------------------|---------------------|--------------------------|-----------------------------|--------------------------|
| 2012-2013 | 2 | -2 | 0 | 201 | 51 | 25 | 8 | 285 | -221 | 64 |
| 2013-2014 | 2 | -1 | 1 | 225 | 65 | 16 | 11 | 317 | -296 | 21 |
| 2014-2015 | 3 | 0 | 3 | 245 | 85 | 21 | 12 | 363 | -277 | 86 |
| 2015-2016 | 1 | 0 | 1 | 181 | 28 | 6 | 8 | 223 | -352 | -129 |
| 2016-2017 | 0 | -1 | -1 | 300 | 2 | 5 | 6 | 313 | -260 | 53 |
| Average | 2 | -1 | 1 | 230 | 46 | 15 | 9 | 300 | -281 | 19 |









MBR0065 Page 1 of 1 7/21/2017 12:48:03PM